

## **EXCLUSIVE FEATURES**



Hidden locking device and manual single-point safety lock release allows all 4 columns to disengage at once.

### **OPTIONAL PARTS**



Caster kits help easily maneuver the parking lift. Each 4-post parking lift needs 4 pieces of caster. Kits No.: 40801



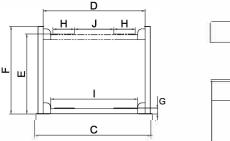
Aluminum alloy drive-in ramps. Weight for one set, which includes 2 pieces, is only 18kg (40 lbs). Kits No.: 40803

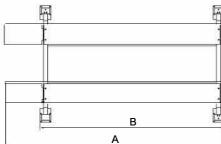
The CARTEK Grupo 950 East N Avenue Kalamazoo, MI USA 49048 Tel: 866-550-1134 email: customerservice@cartek.com Web: www.bear-cartek.com

# MODEL 30-P408SP

#### FEATURES


- 8,000 lbs. capacity, which is perfect for light-duty vehicles.
- BEAR exclusive hidden safety locks and manual single-point release device allows for operators to unlock the safety locks from one column simultaneously.
- Double- shaped columns help increase the columns' strength.
- Skid proof diamond platform provides traction for tires to stay put.
- Optional configuration includes 4 plastic drip trays, 1 jack tray and 4 caster kits.
- Flexible design: the power side column can be installed at each corner.
  It works on 220V or 110V based on the power unit (220V: 071104 / 110V: 071103).
  Designed to be portable, it can easily be moved by using the optional caster kits.
- Comes with 2-year constructional warranty and a 2-year hydraulic and 2-year electrical warranty.





### SPECIFICATIONS

Mode		Lifting Capacity	Lifting Time	Α	В	С	D	E	F	G	Н	I	J	Gross Weight	Motor Power
	lodel			Overall Length (Inc.Ramps)	Overall Length (No Ramps)	Overall Width	Width Between Posts	Lifting Height	Overall Height	Minmum Height	Runway Width	Drive-Thru Clearance	Width Between Runways		
30 P4	- 08SP	8,000lbs (3500KG)	81S 31S	(207") 5257mm	(173 1/4") 4400mm	(109 5/8") 2784mm	(96") 2438mm	(73 3/4") 1872mm	(82 7/8") 2105mm	(6 1/8") 155mm	(18 3/4") 475mm	(81 5/8") 2074mm	(37") 940mm		1.0HP,110V/60Hz 2.0HP,220V/60Hz



Commercial double safety locks provide additional safety.



EXCLUSIVE FEATURE



J5H sliding jack with hand pump. 1.5" and 2.5" extension adaptors included. Capacity: 5,000 lbs(2.2T).